

STALL DOORS

SOLID STANDARD STALL DOOR STALL DOOR DOOR **DOOR** WITH MESH **WITH YOKE**

DOOR WITH YOKE DOOR WITH STANDARD DROP FRONT DROP FRONT

FEATURES

- Stall Door options include: standard grill, drop front, yoke front, solid and mesh
- All 36 MWI stock colors available in stalls with normal lead time
- Powder-coat finish has a slight rivertexture to help hide dirt & imperfections to aid in longevity
- Color-matched latch options and track packages available
- Horse stall systems fabricated from 14-gauge galvanneal substrate
- Available standard with a 1 inch
 O.D. galvanneal substrate for maximum protection
- Welds concealed for rust prevention
- All doors come standard with combination toe kick/bottom guide to allow for hidden stay roller

GRILL

Choose the perfect grill for your horse!

14 GAUGE GRILLS:

One piece grills up to
144" long are available
for stall fronts and partition
walls. Grillwork is all galvanneal
substrate for maximum protection.
All welds are concealed to prevent
rust. Fronts are available with
standard grills, feed openings or swing out feed
door options.







SIZES:

GRILL 4" O.C.: 24x36, 48x36, 60x36, 72x36, 84x36, 96x36, 120x36, 144x36

GRILL 4 O.C. WITH 12X12 FEED OPG.:

24x36, 48x36, 60x36, 72x36, 84x36, 96x36

GRILL 4" O.C. WITH SWING-OUT FEED DOOR:

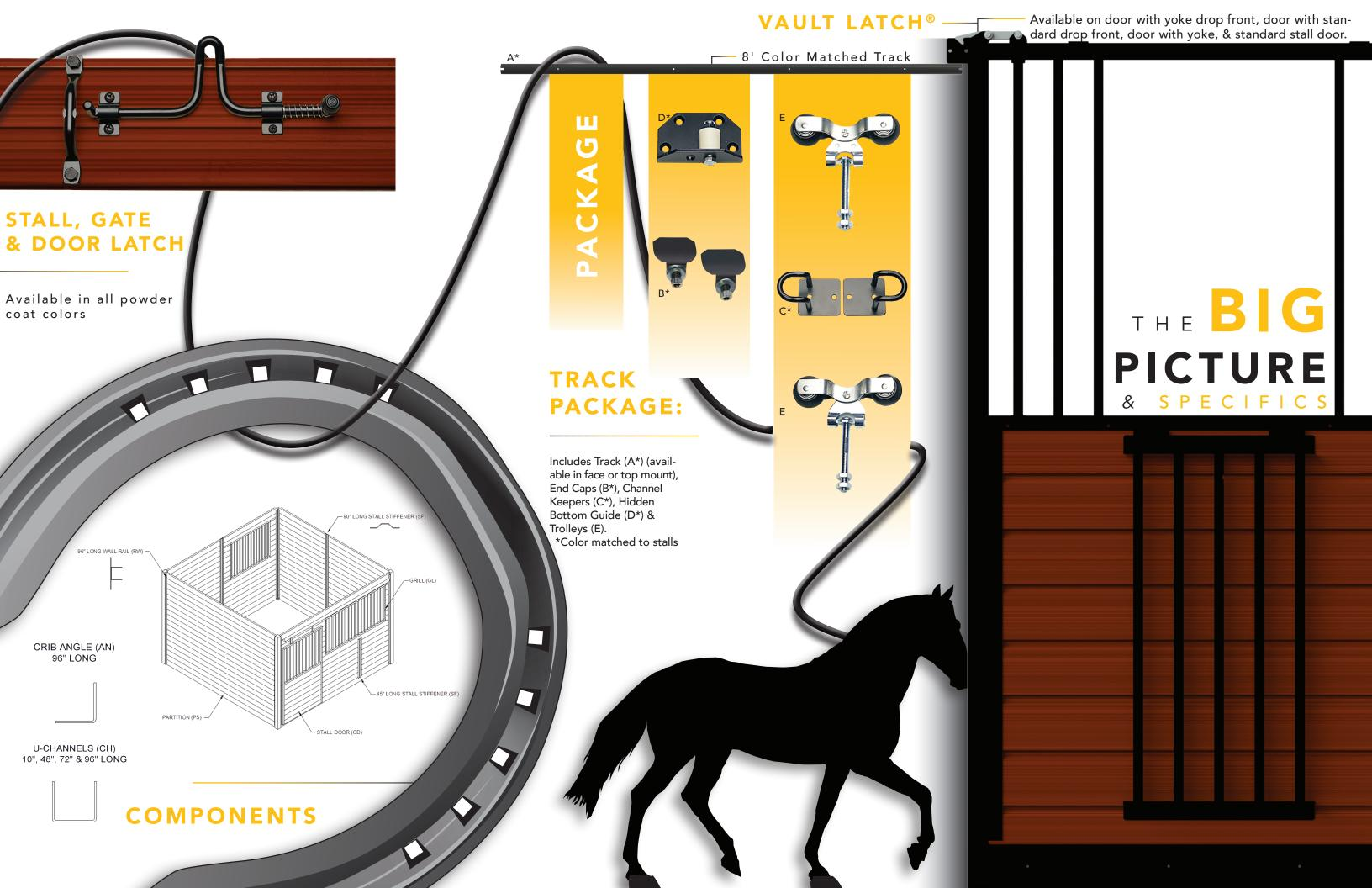
48x36, 60x36, 72x36, 84x36, 96x36


WINDOW GRILL - ACTUAL SIZE:

24x48, 36x36, 36x48, 48x36, 48x48, 36x24, 48x24, 24x36




OPTIONS





ARCADIAN SLIDER DOUBLE BUCK



ARCADIAN SLIDER HALF LIGHT



BALE WINDOW



BALE DOOR



DOUBLE DUTCH DOOR



DUTCH DOOR



